

New Checking Account Guide





New Checking Account

Congratulations on your new Martinsville First checking account! We're so glad you're here.

When you choose us, you're not choosing just another bank — you're choosing to join the thousands of people just like you who believe in our community and are committed to helping it thrive. With us, your deposit dollars will be reinvested close to home. So just by banking with us, you're helping to foster economic growth in the neighborhoods where we all live and work.

Our personal banking services are designed for your financial success. And when it comes to your new checking account, we're here to help you hit the ground running! We'll cover everything you need to successfully switch to your new account, including:



New Checking Account Activation Checklist: Let's make sure you're maximizing all the features that will help you get the most out of your account and make managing your money easy.



<u>Updating your Direct Deposit with ClickSWITCH Walkthrough:</u> This service allows you to easily switch important services like your direct deposit to your new bank account in just a few clicks!



Expert Financial Advice: Access valuable resources, tools, and advice to help you set yourself up for success.

Let's get started!



Account Activation Checklist

Now that your checking account is open, make sure you're taking advantage of these great services!

I have:
☐ Enrolled in Online Banking
☐ Downloaded the Mobile App
 Changed my Direct Deposits and Automatic Payments quickly, easily, and securely with ClickSWITCH
 Added my debit card information to CardSwap to update my recurring online payments and subscriptions without needing to log into each service
 Added my debit card to my digital wallet (Apple Pay, Samsung Pay and Google Pay all available)
☐ Signed up for eStatements
Used Online Chat to chat directly with a team member about my new digital banking products and get instant support when I have questions
 Checked Credit Expert powered by SavvyMoney to monitor my credit score and expand my financial knowledge
☐ Enabled account activity alerts to catch potential fraud more quickly
 Set up MyCards debit card management tool so I can easily turn my card on/off, restrict where my card can be used, set up usage alerts, and more
☐ Found my nearest MoneyPass® ATM by visiting moneypass.com or martinsvillesfirst.bank/locations (did you know there are approximately 40,000 nationwide?)
☐ Set up Bill Pay
☐ Connected all my financial accounts, from my bank to my investments to my credit cards, with the Personal Finance Manager tool to get my full financial picture

Update your Direct Deposit with ClickSWITCH

ClickSWITCH makes updating your direct deposit a breeze! No more contacting HR or your employer — now you can take care of everything in just a few clicks.

We'll walk you through how to quickly and securely switch your recurring direct deposits and automatic payments from your previous financial institution account to your new Martinsville First checking account.

ClickSWITCH removes the hassle of contacting all of your billers and depositors to inform them of your new account information. Simply input your payment and direct deposit information into ClickSWITCH's secure system, submit the switch, and they'll do the rest.

- Create or log in to your online banking account
- Go to Account Services in the top navigation bar, then click on Update Direct Deposit. You will receive an email with instructions for getting started with ClickSWITCH.
- Good choice Wilma, welcome to your dashboard!

 Switching your accounts with Martinsville First only takes a few steps.
 Select an option below to get started.

 SWITCH DIRECT DEPOSITS

 SWITCH RECURRING PAYMENTS

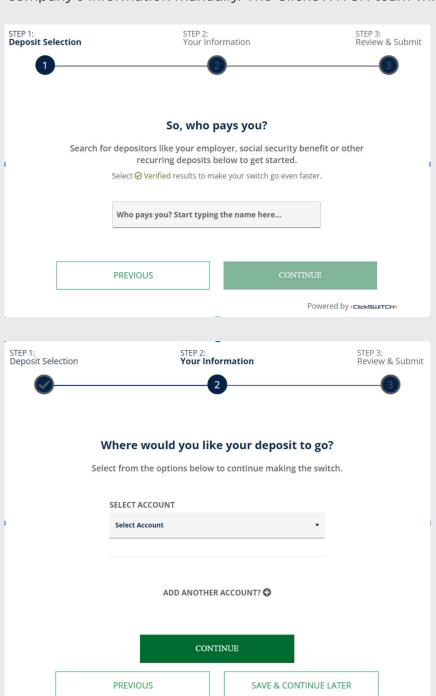
 VIEW EXISTING SWITCHES



Update your Direct Deposit with ClickSWITCH



Type the name of the company or organization that pays you into the search bar, select the correct company, and click Continue. If your company is not listed, you can add the company's information manually. The ClickSWITCH team will handle the rest for you.



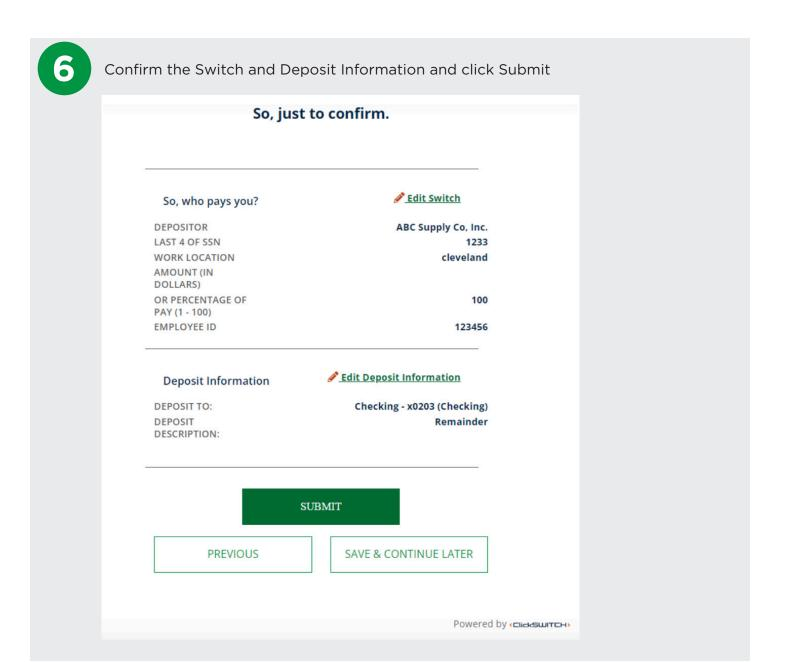


Update your Direct Deposit with ClickSWITCH

5	Answer questions for the company and click Continue	
	Great! Lets get some info about your switch for ABC Supply Co, Inc.	
	You might want to have an old paystub handy to help you answer.	
	Last 4 of SSN*	
	Work Location*	
	*Indicates required field.	
	CONTINUE	
	PREVIOUS SAVE & CONTINUE LATER	
	Powered by «Cilickswittch»	



Update your Direct Deposit with ClickSWITCH

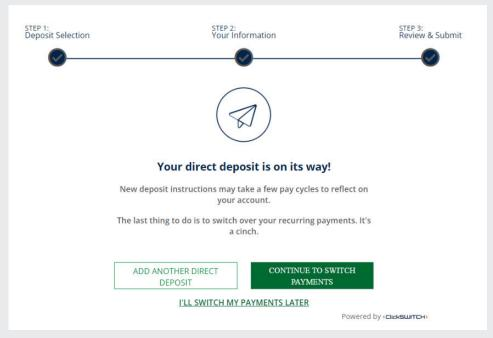




Update your Direct Deposit with ClickSWITCH



You're all set!



If you need to select a depositor that isn't on the Verified list or want to set up a deposit split, ClickSWITCH's in depth guide will walk you through everything you need.



ClickSWITCH FAQs

Is ClickSWITCH secure?

Yes. ClickSWITCH uses the latest in online encryption protection to gather and store your switch information. Additionally, our facilities adhere to the highest industry standards with regard to the security of your personal information.

What do I need to start my switch?

You'll need to gather all of your automatic payment and direct deposit information to get your switches started. A previous statement is a great source of information for the automatic payments and direct deposits tied to an account.

How long will it take for me to submit a switch request?

Submitting a switch typically takes less than 90 seconds.

How long will it take for my switch to be complete?

Once a company receives the form, automatic payment and direct deposit switches typically take 1-2 pay cycles. Since the time frame depends on the company receiving the switch request, it's always a good idea to review your switch status page for the most current information regarding each switch and to continue monitoring your accounts. Timing for each switch can vary depending on the type of payment or deposit, the biller or depositor and the method needed to switch the payment or deposit.

Do I need to call my billers and depositors to confirm the switch?

We display the status for each automatic payment or direct deposit on the home screen under the button titled "View Existing Switches". If a switch shows a "Completed" there's no need to contact the biller or depositor. For switches that are marked as "Mailed" for more than 15 business days, you may want to contact the biller or depositor to confirm the status and see if the company needs additional information.



ClickSWITCH FAQs


How do I know if my payment or deposit has been switched?

The easiest way to check the status of a switch is to look at the "Status" column of your ClickSWITCH account. Switches that have been completed and confirmed by your biller or depositor will display a "Completed" status. Switches that are still in process will display a "Mailed" status.

For switches that have a mailed status for 15 business days or more, we recommend contacting the company to confirm the switch is completed or check your account.

When is it safe to move/remove funds from my prior account?

We recommend keeping enough money in your old account to cover each payment until the switch status is "Completed." This is especially important for any payments that might be due during the 14 business days after you initiate a switch.

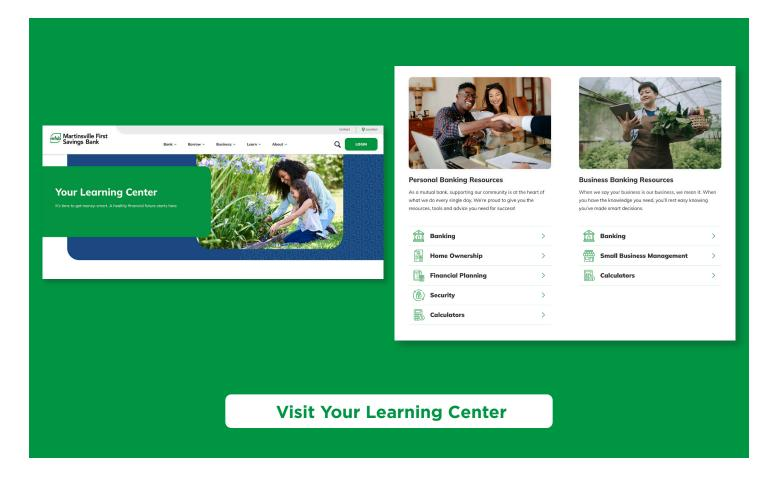




Expert Financial Advice

A healthy financial future starts here.

That's why we're proud to provide you with valuable resources, tools, and advice you need to set yourself up for success! Discover expert guidance and advice on budgeting, home purchasing and ownership, saving for college and retirement, small business management, personal finances, and much more.



Have questions about your new checking account or getting started? We're here to help!

Just chat us on martinsvillefirst.bank, call us at (276) 638-8771, email to info@martinsvillefirst.com, or stop by a branch any time.



Martinsville First Savings Bank came to life in 1924 when local businessmen saw a need for mortgage lending to help the growing city of Martinsville prosper.

We have thrived through decades of change and have been a source for mortgages and banking in the community since day one - supporting local organizations and initiatives along the way.

martinsvillefirst.bank

a EQUAL HOUSING LENDER • MEMBER FDIC

